





# BRANDGUIDE

A guide regarding the visual identity and design of project NESSIE

## LOGO VARIATIONS:

These are the assigned logos for the project, please stick to them at all times.





**NESSIE** 







**NESSIE** 













## USAGE OF LOGO:

In these pages you'll find a bunch examples of what **NOT** to do when using the logo.

Do **NOT** stretch the logo in any way.



**NESSIE** 



Do **NOT** change the colour of the logo.





**NESSIE** 







**NESSIE** 



## USAGE OF LOGO:

Do **NOT** change the fonts in the logo.

**Interreg**North Sea



Co-funded by the European Union

NESSIE



Do **NOT** change, add or remove new elements.





Co-funded by the European Union



**NESSIE** 

Do **NOT** change the position of the text in the logo.

Co-funded by the European Union



**NESSIE** 





Do **NOT** add any effect to the logo.





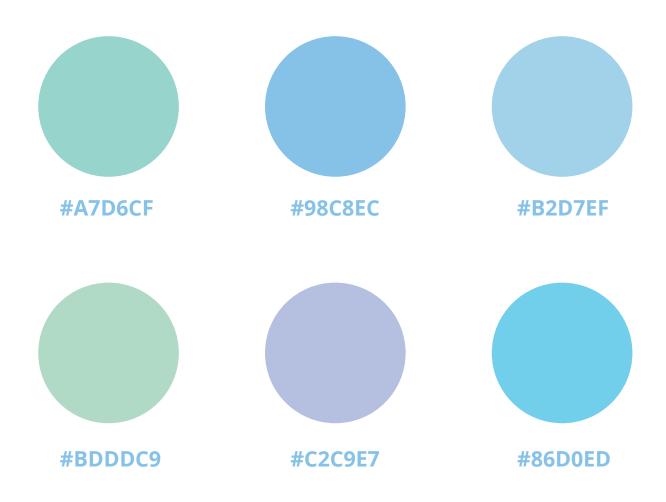
Co-funded by the European Union

**NESSIE** 



# COLOURS:

Please stick to the assigned colours as much as possible.



### TYPOGRAPHY:

The typeface for all other applications from body text to headlines is Open Sans.

	20	n S	20		D	٨
U	hE	11 2	all	<b>5</b>	D (	u

#### ABCDEFGHIJKLM NOPQRSTUVWXYZ

abcdefghijklmnopqrstuvwxyz

Open Sans Regular

ABCDEFGHIJKLM NOPQRSTUVWXYZ


abcdefghijklmnopqrstuvwxyz

Open Sans Italic


ABCDEFGHIJKLM NOPQRSTUVWXYZ

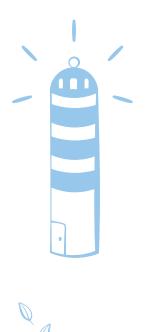
*abcdefghijklmnopqrstuvwxyz* 

# ICONS:



## ILLUSTRATIONS:







#### IMAGERY:

For visuals of the project, use either iStock pictures which have been bought and are ready to use (regarding copyrights). Make sure the pictures are on theme so they're recognizable.

For the second option it's possible to use pictures taken from meetings, workshops, events, etc. Make sure you have the permission of the owner to use them, as well as other people's consent who're on the same photograph.

An example of an iStock picture:



An example of a picture taken during a meeting:

